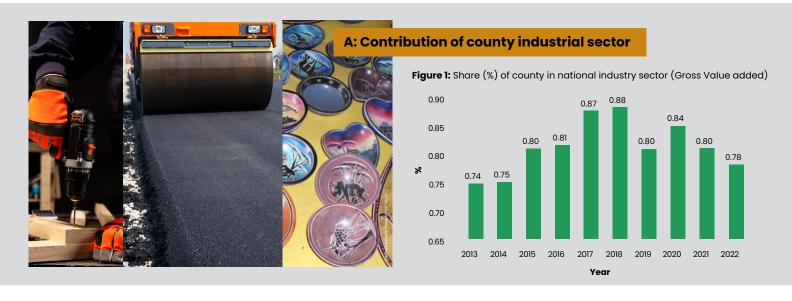


## Kisii County: Industrial sector statistics





**Figure 2:** Share of manufacturing sub-sector in county industrial sector (Gross Value added)

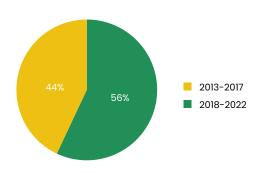


Figure 4: Share of employment in county manufacturing sub-sector (2021)

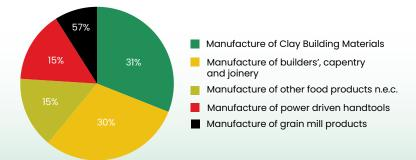


Figure 3: Gross Value-added Growth in county Manufacturing sub-sector

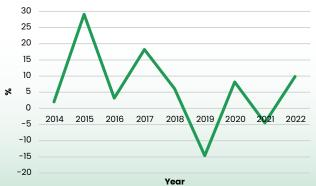






Figure 7: Share of employment in county construction sub-sector (2021)

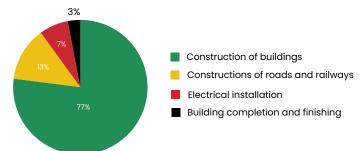


Figure 5: Share of construction sub-sector in county industrial sector (Gross Value added)

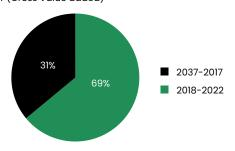


Figure 6: Gross Value-added Growth in county construction sub-sector

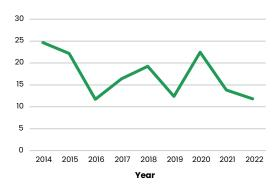
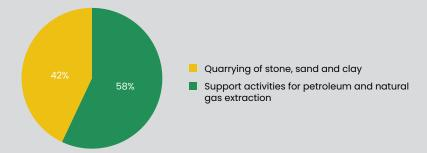


Figure 10: Share of employment in county mining and quarrying sub-sector (2021)



D: Mining and quarrying Sub-sector

Figure 8: Share of Mining and quarrying sub-sector in county industrial sector (Gross Value added)

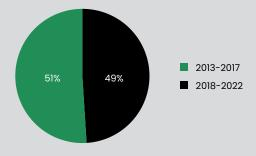
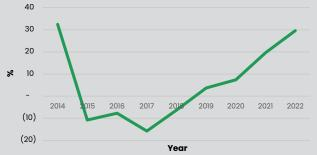


Figure 9: Gross Value-added Growth in county mining and quarrying sub-sector



## E: Priority in CIDP 2022/27

## To stimulate sustainable industrial development:

- Promotion of industrial investment opportunities,
- Development of Industrial infrastructure
- Supporting research and innovation
- Establishing institutional policy and regulatory framework
- Strengthening Jua Kali industry capacity to produce high quality construction productions
- Constructing agro-processing industries like banana, avocado and sugar factories
- Establishing of soapstone cottage industry at Tabaka
- Attracting investors through provision of incentives